# MOEN®

#### There is more than one version of this model. Page down to identify the version you have.

### DESCRIPTION

- · Metal construction with various finishes identified by suffix
- Flexible supply lines with 3/8" compression fittings
- Includes non-metal pop-up waste assembly
- Includes optional 3 hole deck plate (escutcheon)

### OPERATION

- Lever style handle
- Temperature controlled by 100° arc of handle travel

### FLOW

- Water usage is limited to these maximum flow rates as indicated by the corresponding product markings
- 1.2 gpm max (4.5L/min) at 60 psi

### CARTRIDGE

- 1255™ Duralast™ cartridge
- Nonmetallic/nonferrous and stainless steel material

### **STANDARDS**

- Third party certified to: WaterSense<sup>®</sup>, ASME A112.18.1/CSA B125.1 and all applicable requirements referenced therein
- Certified to NSF 61/9 & 372
- Products marked with 1.2 gpm are compliant with California water efficiency regulations
- Complies with California Proposition 65 and with the Federal Safe
   Drinking Water Act
- ADA for lever handles

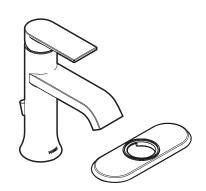
### WARRANTY

- Lifetime limited warranty against leaks, drips and finish defects to the original homeowner
- 10 year limited warranty when used in a multifamily installation
- 5 year limited warranty when used in a commercial installation
- Visit www.moen.com/support for complete details and limitations

ø1-9/16 (40mm)

HQE

5-7/8"\_\_ (149mm)



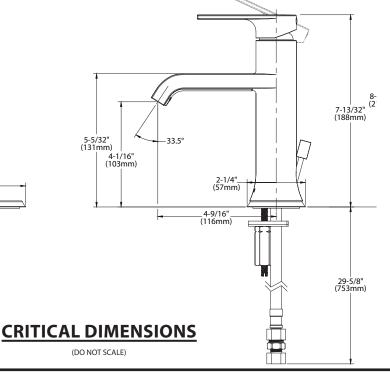
**Specifications** 

GENTA™ One-Handle Lavatory Faucet

**Model:** WS84760 series (includes deck plate)

**NOTE:** This faucet is designed to be installed through 3 holes, 1" min. dia., 2" on center, or 1 hole 1" dia.





# MOEN®

### DESCRIPTION

- · Metal construction with various finishes identified by suffix
- Flexible supply lines with 3/8" compression fittings
- Includes non-metal pop-up waste assembly
- Includes optional 3 hole deck plate (escutcheon)

### OPERATION

- Lever style handle
- Temperature controlled by 100° arc of handle travel

#### FLOW

- Water usage is limited to these maximum flow rates as indicated by the corresponding product markings
- 1.2 gpm max (4.5L/min) at 60 psi

## CARTRIDGE


- 1255™ Duralast™ cartridge
- Nonmetallic/nonferrous and stainless steel material

### **STANDARDS**

- Third party certified to: WaterSense<sup>®</sup>, ASME A112.18.1/CSA B125.1 and all applicable requirements referenced therein
- Certified to NSF 61/9 & 372
- Products marked with 1.2 gpm are compliant with California water efficiency regulations
- Complies with California Proposition 65 and with the Federal Safe
  Drinking Water Act
- ADA for lever handles

### WARRANTY

- Lifetime limited warranty against leaks, drips and finish defects to the original homeowner
- 10 year limited warranty when used in a multifamily installation
- 5 year limited warranty when used in a commercial installation
- Visit www.moen.com/support for complete details and limitations



GENTA<sup>™</sup> One-Handle Lavatory Faucet

**Model:** WS84760 series (includes deck plate)

**NOTE:** This faucet is designed to be installed through 3 holes, 1" min. dia., 2" on center, or 1 hole 1" dia.



